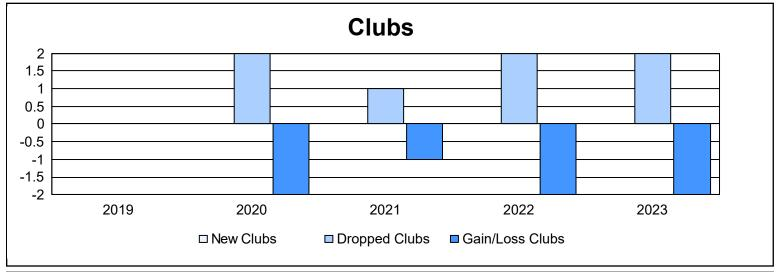
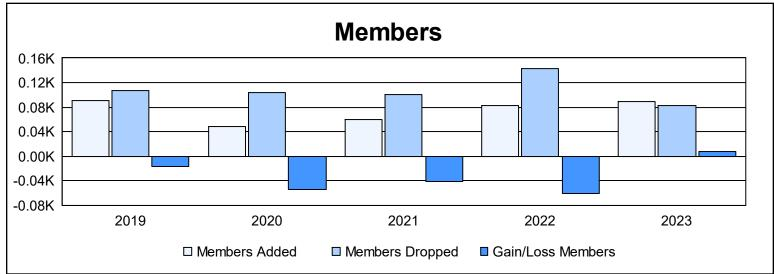
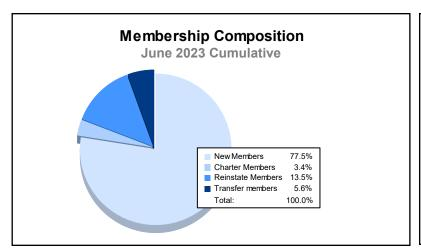
District 36 E

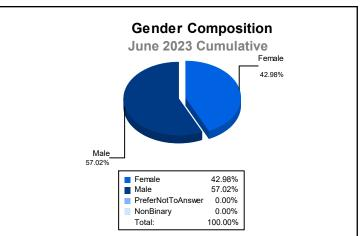
As of June 2023 Cumulative

Year	New Clubs	Dropped Clubs	Gain/ Loss Clubs	New Members	Charter Members	Reinstate Members	Transfer Members	Total Member Added	Total Members Dropped	Gain/ Loss Members
2018-2019	0	0	0	74	1	11	5	91	107	-16
2019-2020	0	2	-2	42	0	3	3	48	103	-55
2020-2021	0	1	-1	54	0	6	0	60	101	-41
2021-2022	0	2	-2	52	0	3	28	83	143	-60
2022-2023	0	2	-2	69	3	12	5	89	82	7
Average	0	1	-1	58	1	7	8	74	107	-33









MBR0065 Page 2 of 2 5/10/2024 0:27:42PM